

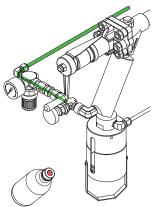
DOPAK® Process Sampler Type DPJ

purge configuration (C1)



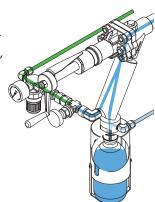
Being able to provide a jet purge adapter to a piston type sampling valve, ensures optimal retrieval of a representative, contamination free sample of high viscosity liquids. The DPJ type sampler allows purging of the sample valve outlet thus eliminating dead volume. The jet purge adapter has two flow paths. The first flow path allows the product to flow to the sample bottle and the second flow path enables the jet purge adapter to be purged with an inert gas.

1 OPERATION/FUNCTION



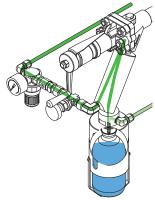
0 - off

Provide a new septum on your sample bottle. Insert the bottle, with cap and septum into the sleeve until the septum is pierced by the needles.
Put the bottle retaining clip in place.



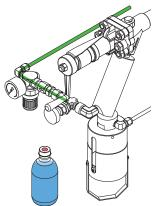
1 - sample

Open the piston valve, allowing the product to flow into the sample bottle. When the required amount has been taken, close the valve.



2 - needle purge

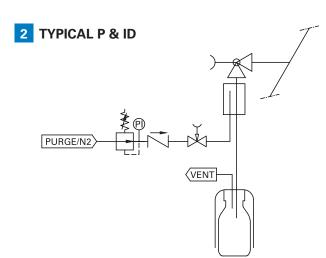
Open the valve in the purge line, allowing a flow of purge gas through the sampler to ensure any residual liquid is forced into the sample bottle. This position can be held for any required time.



3 - off

Close the valve in the purge line, remove the bottle retaining clip and pull the bottle out from the sleeve.

The septum seals automatically.





3 FEATURES/ADVANTAGES/PROPERTIES

$\overline{}$	Sampling	directly	under	nrocess	conditions
	Sampling	unechy	unuei	process	COHUILIONS

Representative sampling

Zero dead volume

Closed sampling

High viscosity sampling

Purging of samplerRetrofittable to valve

4 BASIC SPECIFICATIONS

Material	SS316, SS316L.						
Sleeve type	60cc sleeve with bottle retaining clip.						
Needle assembly	Single piece VTO needle assembly with vent to outlet connection 1/4" FNPT. Process/vent needle ID: 1.35 mm.						
Valve	Piston valve. PTFE seats. Pressure range ANSI B16.34. Temperature range -29/+232°C (-20/+450°F).						
Operation	Manual.						
Connections	Process: 3/4"MNPT Vent: 1/4"FNPT Purge: 1/4"FNPT, needle valve, regulator, gauge and check valve included.						
Please note:	the above is a basic specification only. DOPAK® Samplers can be offered with a wide variety of options as mentioned below.						

5 OPTIONS

Fix	ed v	volu	me c	ha	mb	er				
		,								

☐ Heating/cooling jacket☐ Solvent purge facility☐ Mounting plate

Mounting platePipe stand

□ Block valve

Flow meterEnclosure

Steam sterilising cap

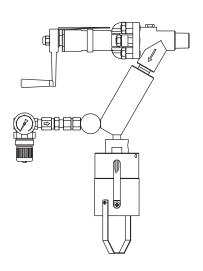
Mounting bracketExotic materials

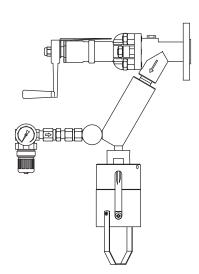
□ Larger/smaller sample size

For more information please refer to our sheets:

Options for DOPAK® process samplers, sampling into a bottle.

Components for DOPAK® process samplers.





Dopak Inc.

Fax

Houston, Texas 77041, USA Phone 713-460-8311

713-460-8578

E-mail info@dopak.com

Dovianus BV

Bergschenhoek, The Netherlands

Phone +31 10 524 20 00 Fax +31 10 456 67 74 E-mail info@dopak.nl

Your local representative: